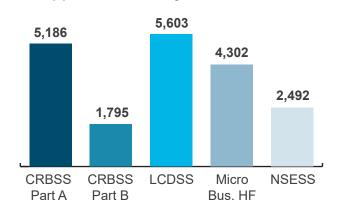


Invest NI Covid Schemes 2020 -2022

Source: CCMS, Invest NI (June 2022)

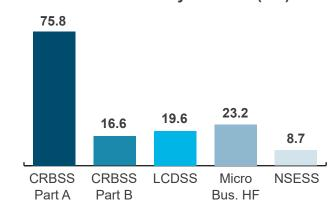
Total applicants 19,378

Covid Applicants Paid by Scheme

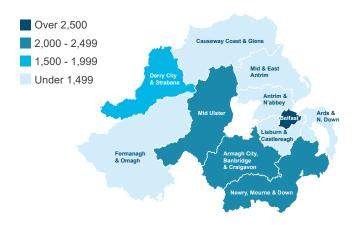


Total assistance paid £144.0m

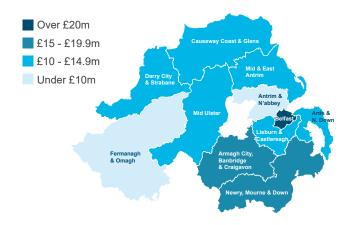
Covid Assistance Paid by Scheme (£m)



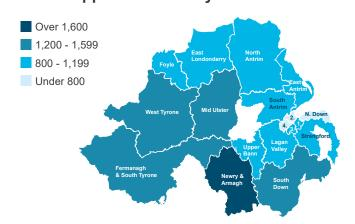
Covid Applicants Paid by Scheme - DCA



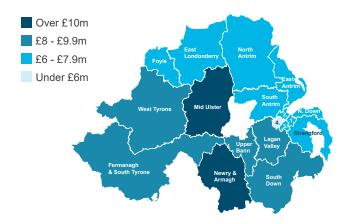
Covid Assistance Paid by Scheme (£m) - DCA



Covid Applicants Paid by Scheme - PCA



Covid Assistance Paid by Scheme (£m) - PCA



Covid Scheme Information by PCA

Covid CRBSS Part A Covid CRBSS Part B Covid LCDSS Covid Microbusiness HF Covid NSESS BELFAST WEST Covid CRBSS Part A Covid CRBSS Part B Covid LCDSS Covid Microbusiness HF Covid NSESS EAST ANTRIM Covid CRBSS Part A Covid CRBSS Part B Covid CRBSS Part A Covid CRBSS Part A Covid CRBSS Part B Covid LCDSS Covid Microbusiness HF Covid CRBSS Part B Covid LCDSS Covid Microbusiness HF Covid NSESS EAST LONDONDERRY Covid CRBSS Part A Covid CRBSS Part B Covid Microbusiness HF Covid NSESS	831 238 105 239 142 107 796 275 88 212 92 129 129 1348 253 130 707 230 89 158 81 149 826	6,744,081 3,531,738 1,173,343 836,500 828,000 374,500 6,506,091 3,963,415 825,177 742,000 524,000 451,500 7,932,493 3,619,796 1,184,697 1,218,000 1,455,000 455,000 5,742,654 3,336,565 860,089 549,500 475,000 521,500
Covid CRBSS Part B Covid LCDSS Covid Microbusiness HF Covid NSESS BELFAST NORTH Covid CRBSS Part B Covid LCDSS Covid Microbusiness HF Covid CRBSS Part B Covid LCDSS Covid Microbusiness HF Covid NSESS BELFAST SOUTH Covid CRBSS Part A Covid CRBSS Part B Covid LCDSS Covid Microbusiness HF Covid NSESS BELFAST SOUTH Covid CRBSS Part B Covid LCDSS Covid Microbusiness HF Covid NSESS BELFAST WEST Covid CRBSS Part A Covid CRBSS Part B Covid CRBSS Part B Covid LCDSS Covid Microbusiness HF Covid NSESS EAST ANTRIM Covid CRBSS Part B Covid CRBSS Part A Covid CRBSS Part A Covid CRBSS Part B Covid NSESS EAST LONDONDERRY Covid CRBSS Part B Covid CRBSS Part B Covid LCDSS Covid Microbusiness HF Covid CRBSS Part B Covid CRBSS Part B Covid CRBSS Part B Covid CRBSS Part B Covid LCDSS Covid Microbusiness HF Covid NSESS FERMANAGH AND	238 105 239 142 107 796 275 88 212 92 129 1,095 247 117 348 253 130 707 230 89 158 81 149	3,531,738 1,173,343 836,500 828,000 374,500 6,506,091 3,963,415 825,177 742,000 524,000 451,500 7,932,493 3,619,796 1,184,697 1,218,000 1,455,000 455,000 5,742,654 3,336,565 860,089 549,500 475,000 521,500
Covid CRBSS Part B Covid LCDSS Covid Microbusiness HF Covid NSESS BELFAST NORTH Covid CRBSS Part A Covid CRBSS Part B Covid Microbusiness HF Covid NSESS BELFAST SOUTH Covid CRBSS Part B Covid CRBSS Part B Covid CRBSS Part B Covid CRBSS Part B Covid Microbusiness HF Covid NSESS BELFAST SOUTH Covid CRBSS Part B Covid Microbusiness HF Covid NSESS BELFAST WEST Covid CRBSS Part A Covid CRBSS Part B Covid Microbusiness HF Covid NSESS EAST ANTRIM Covid CRBSS Part B Covid Microbusiness HF Covid CRBSS Part A Covid CRBSS Part B Covid Microbusiness HF Covid NSESS FERMANAGH AND	105 239 142 107 796 275 88 212 92 129 1,095 247 117 348 253 130 707 230 89 158 81 149	1,173,343 836,500 828,000 374,500 6,506,091 3,963,415 825,177 742,000 524,000 451,500 7,932,493 3,619,796 1,184,697 1,218,000 455,000 5,742,654 3,336,565 860,089 549,500 475,000 521,500
Covid Microbusiness HF Covid NSESS BELFAST NORTH Covid CRBSS Part A Covid CRBSS Part B Covid LCDSS Covid Microbusiness HF Covid CRBSS Part A Covid CRBSS Part A Covid CRBSS Part A Covid CRBSS Part B Covid LCDSS Covid Microbusiness HF Covid NSESS BELFAST WEST Covid CRBSS Part A Covid CRBSS Part B Covid CRBSS Part B Covid CRBSS Part B Covid CRBSS Part B Covid LCDSS Covid Microbusiness HF Covid CRBSS Part B Covid LCDSS Covid Microbusiness HF Covid NSESS EAST ANTRIM Covid CRBSS Part B Covid CRBSS Part B Covid CRBSS Part B Covid LCDSS Covid Microbusiness HF Covid CRBSS Part B Covid CRBSS Part B Covid CRBSS Part A Covid CRBSS Part A Covid CRBSS Part A Covid CRBSS Part B Covid NSESS EAST LONDONDERRY Covid CRBSS Part B Covid NSESS FERMANAGH AND	142 107 796 275 88 212 92 129 247 117 348 253 130 707 230 89 158 81 149	836,500 828,000 374,500 6,506,091 3,963,415 825,177 742,000 524,000 451,500 7,932,493 3,619,796 1,184,697 1,218,000 455,000 455,000 5,742,654 3,336,565 860,089 549,500 475,000 521,500
Covid Microbusiness HF Covid NSESS BELFAST NORTH Covid CRBSS Part A Covid CRBSS Part B Covid LCDSS Covid Microbusiness HF Covid CRBSS Part A Covid CRBSS Part A Covid CRBSS Part A Covid CRBSS Part B Covid LCDSS Covid Microbusiness HF Covid NSESS BELFAST WEST Covid CRBSS Part A Covid CRBSS Part B Covid CRBSS Part B Covid CRBSS Part B Covid CRBSS Part B Covid LCDSS Covid Microbusiness HF Covid CRBSS Part B Covid LCDSS Covid Microbusiness HF Covid NSESS EAST ANTRIM Covid CRBSS Part B Covid CRBSS Part B Covid CRBSS Part B Covid LCDSS Covid Microbusiness HF Covid CRBSS Part B Covid CRBSS Part B Covid CRBSS Part A Covid CRBSS Part A Covid CRBSS Part A Covid CRBSS Part B Covid NSESS EAST LONDONDERRY Covid CRBSS Part B Covid NSESS FERMANAGH AND	142 107 796 275 88 212 92 129 247 117 348 253 130 707 230 89 158 81 149	828,000 374,500 6,506,091 3,963,415 825,177 742,000 524,000 451,500 7,932,493 3,619,796 1,184,697 1,218,000 455,000 455,000 5,742,654 3,336,565 860,089 549,500 475,000 521,500
Covid NSESS BELFAST NORTH Covid CRBSS Part A Covid CRBSS Part B Covid LCDSS Covid Microbusiness HF Covid NSESS BELFAST SOUTH Covid CRBSS Part A Covid CRBSS Part B Covid LCDSS Covid Microbusiness HF Covid NSESS BELFAST WEST Covid CRBSS Part A Covid CRBSS Part B Covid Microbusiness HF Covid NSESS EAST ANTRIM Covid CRBSS Part A Covid CRBSS Part B Covid LCDSS Covid Microbusiness HF Covid CRBSS Part B Covid CRBSS Part A Covid CRBSS Part A Covid CRBSS Part B Covid NSESS EAST LONDONDERRY Covid CRBSS Part B Covid NSESS FERMANAGH AND	107 796 275 88 212 92 129 1,095 247 117 348 253 130 707 230 89 158 81 149	374,500 6,506,091 3,963,415 825,177 742,000 524,000 451,500 7,932,493 3,619,796 1,184,697 1,218,000 455,000 455,000 5,742,654 3,336,565 860,089 549,500 475,000 521,500
BELFAST NORTH Covid CRBSS Part A Covid CRBSS Part B Covid LCDSS Covid Microbusiness HF Covid NSESS BELFAST SOUTH Covid CRBSS Part A Covid CRBSS Part B Covid LCDSS Covid Microbusiness HF Covid NSESS BELFAST WEST Covid CRBSS Part A Covid CRBSS Part A Covid CRBSS Part B Covid LCDSS Covid Microbusiness HF Covid CRBSS Part B Covid CRBSS Part B Covid LCDSS Covid Microbusiness HF Covid NSESS EAST ANTRIM Covid CRBSS Part A Covid CRBSS Part B Covid CRBSS Part B Covid LCDSS Covid Microbusiness HF Covid CRBSS Part B Covid CRBSS Part B Covid CRBSS Part A Covid CRBSS Part A Covid CRBSS Part A Covid CRBSS Part B Covid NSESS EAST LONDONDERRY Covid CRBSS Part B Covid Microbusiness HF Covid NSESS FERMANAGH AND	796 275 88 212 92 129 1,095 247 117 348 253 130 707 230 89 158 81	6,506,091 3,963,415 825,177 742,000 524,000 451,500 7,932,493 3,619,796 1,184,697 1,218,000 455,000 455,000 5,742,654 3,336,565 860,089 549,500 475,000 521,500
Covid CRBSS Part A Covid CRBSS Part B Covid LCDSS Covid Microbusiness HF Covid NSESS BELFAST SOUTH Covid CRBSS Part A Covid CRBSS Part B Covid LCDSS Covid Microbusiness HF Covid NSESS BELFAST WEST Covid CRBSS Part A Covid CRBSS Part B Covid CRBSS Part B Covid CRBSS Part B Covid LCDSS Covid Microbusiness HF Covid CRBSS Part B Covid LCDSS Covid Microbusiness HF Covid CRBSS Part A Covid CRBSS Part A Covid CRBSS Part A Covid CRBSS Part B Covid CRBSS Part A Covid CRBSS Part A Covid CRBSS Part A Covid CRBSS Part B Covid NSESS EAST LONDONDERRY Covid CRBSS Part B Covid Microbusiness HF Covid NSESS FERMANAGH AND	275 88 212 92 129 1,095 247 117 348 253 130 707 230 89 158 81 149	3,963,415 825,177 742,000 524,000 451,500 7,932,493 3,619,796 1,184,697 1,218,000 455,000 455,000 5,742,654 3,336,565 860,089 549,500 475,000 521,500
Covid CRBSS Part B Covid LCDSS Covid Microbusiness HF Covid NSESS BELFAST SOUTH Covid CRBSS Part A Covid CRBSS Part B Covid Microbusiness HF Covid NSESS BELFAST WEST Covid CRBSS Part A Covid CRBSS Part A Covid CRBSS Part B Covid CRBSS Part B Covid LCDSS Covid Microbusiness HF Covid NSESS EAST ANTRIM Covid CRBSS Part B Covid CRBSS Part A Covid CRBSS Part A Covid CRBSS Part A Covid CRBSS Part B Covid NSESS EAST LONDONDERRY Covid CRBSS Part B Covid NSESS FERMANAGH AND	88 212 92 129 11,095 247 117 348 253 130 707 230 89 158 81 149	825,177 742,000 524,000 451,500 7,932,493 3,619,796 1,184,697 1,218,000 455,000 455,000 5,742,654 3,336,565 860,089 549,500 475,000 521,500
Covid LCDSS Covid Microbusiness HF Covid NSESS BELFAST SOUTH Covid CRBSS Part A Covid CRBSS Part B Covid LCDSS Covid Microbusiness HF Covid NSESS BELFAST WEST Covid CRBSS Part A Covid CRBSS Part A Covid CRBSS Part B Covid LCDSS Covid Microbusiness HF Covid NSESS EAST ANTRIM Covid CRBSS Part A Covid CRBSS Part B Covid CRBSS Part B Covid CRBSS Part B Covid NSESS EAST ANTRIM Covid CRBSS Part B Covid CRBSS Part A Covid CRBSS Part A Covid CRBSS Part A Covid CRBSS Part A Covid NSESS EAST LONDONDERRY Covid CRBSS Part B Covid CRBSS Part B Covid LCDSS Covid Microbusiness HF Covid CRBSS Part B Covid LCDSS Covid Microbusiness HF Covid NSESS FERMANAGH AND	212 92 129 1,095 247 117 348 253 130 707 230 89 158 81 149	742,000 524,000 451,500 7,932,493 3,619,796 1,184,697 1,218,000 455,000 5,742,654 3,336,565 860,089 549,500 475,000 521,500
Covid Microbusiness HF Covid NSESS BELFAST SOUTH Covid CRBSS Part A Covid CRBSS Part B Covid LCDSS Covid Microbusiness HF Covid NSESS BELFAST WEST Covid CRBSS Part A Covid CRBSS Part B Covid LCDSS Covid Microbusiness HF Covid NSESS EAST ANTRIM Covid CRBSS Part A Covid CRBSS Part B Covid NSESS EAST LONDONDERRY Covid CRBSS Part A Covid CRBSS Part B Covid Microbusiness HF Covid NSESS FERMANAGH AND	92 129 1,095 247 117 348 253 130 707 230 89 158 81 149	524,000 451,500 7,932,493 3,619,796 1,184,697 1,218,000 455,000 5,742,654 3,336,565 860,089 549,500 475,000 521,500
Covid NSESS BELFAST SOUTH Covid CRBSS Part A Covid CRBSS Part B Covid LCDSS Covid Microbusiness HF Covid NSESS BELFAST WEST Covid CRBSS Part A Covid CRBSS Part B Covid LCDSS Covid Microbusiness HF Covid NSESS EAST ANTRIM Covid CRBSS Part A Covid CRBSS Part B Covid LCDSS Covid Microbusiness HF Covid CRBSS Part B Covid NSESS EAST LONDONDERRY Covid CRBSS Part B Covid NSESS FERMANAGH AND	129 1,095 247 117 348 253 130 707 230 89 158 81 149	451,500 7,932,493 3,619,796 1,184,697 1,218,000 4,55,000 455,000 5,742,654 3,336,565 860,089 549,500 475,000 521,500
BELFAST SOUTH Covid CRBSS Part A Covid CRBSS Part B Covid LCDSS Covid Microbusiness HF Covid NSESS BELFAST WEST Covid CRBSS Part A Covid CRBSS Part B Covid LCDSS Covid Microbusiness HF Covid NSESS EAST ANTRIM Covid CRBSS Part B Covid LCDSS Covid Microbusiness HF Covid NSESS EAST LONDONDERRY Covid CRBSS Part A Covid CRBSS Part B Covid NSESS FERMANAGH AND	1,095 247 117 348 253 130 707 230 89 158 81 149	7,932,493 3,619,796 1,184,697 1,218,000 1,455,000 455,000 5,742,654 3,336,565 860,089 549,500 475,000 521,500
Covid CRBSS Part A Covid CRBSS Part B Covid LCDSS Covid Microbusiness HF Covid NSESS BELFAST WEST Covid CRBSS Part A Covid CRBSS Part B Covid LCDSS Covid Microbusiness HF Covid NSESS EAST ANTRIM Covid CRBSS Part A Covid CRBSS Part B Covid LCDSS Covid Microbusiness HF Covid NSESS EAST LONDONDERRY Covid CRBSS Part A Covid CRBSS Part B Covid NSESS Covid Microbusiness HF Covid NSESS FERMANAGH AND	247 117 348 253 130 707 230 89 158 81 149	3,619,796 1,184,697 1,218,000 1,455,000 455,000 5,742,654 3,336,565 860,089 549,500 475,000 521,500
Covid CRBSS Part B Covid LCDSS Covid Microbusiness HF Covid NSESS BELFAST WEST Covid CRBSS Part A Covid CRBSS Part B Covid LCDSS Covid Microbusiness HF Covid NSESS EAST ANTRIM Covid CRBSS Part B Covid CRBSS Part B Covid CRBSS Part B Covid CRBSS Part B Covid Microbusiness HF Covid CRBSS Part B Covid LCDSS Covid Microbusiness HF Covid NSESS EAST LONDONDERRY Covid CRBSS Part A Covid CRBSS Part B Covid Microbusiness HF Covid NSESS FERMANAGH AND	117 348 253 130 707 230 89 158 81 149	1,184,697 1,218,000 1,455,000 455,000 5,742,654 3,336,565 860,089 549,500 475,000 521,500
Covid LCDSS Covid Microbusiness HF Covid NSESS BELFAST WEST Covid CRBSS Part A Covid CRBSS Part B Covid LCDSS Covid Microbusiness HF Covid NSESS EAST ANTRIM Covid CRBSS Part B Covid CRBSS Part A Covid CRBSS Part B Covid LCDSS Covid Microbusiness HF Covid CRBSS Part B Covid LCDSS Covid Microbusiness HF Covid NSESS EAST LONDONDERRY Covid CRBSS Part A Covid CRBSS Part B Covid NSESS FERMANAGH AND	348 253 130 707 230 89 158 81	1,218,000 1,455,000 455,000 5,742,654 3,336,565 860,089 549,500 475,000 521,500
Covid Microbusiness HF Covid NSESS BELFAST WEST Covid CRBSS Part A Covid CRBSS Part B Covid LCDSS Covid Microbusiness HF Covid NSESS EAST ANTRIM Covid CRBSS Part B Covid LCDSS Covid Microbusiness HF Covid CRBSS Part B Covid LCDSS Covid Microbusiness HF Covid NSESS EAST LONDONDERRY Covid CRBSS Part B Covid LCDSS Covid Microbusiness HF Covid NSESS FERMANAGH AND	253 130 707 230 89 158 81 149	1,455,000 455,000 5,742,654 3,336,565 860,089 549,500 475,000 521,500
Covid NSESS BELFAST WEST Covid CRBSS Part A Covid CRBSS Part B Covid LCDSS Covid Microbusiness HF Covid NSESS EAST ANTRIM Covid CRBSS Part A Covid CRBSS Part B Covid LCDSS Covid Microbusiness HF Covid NSESS EAST LONDONDERRY Covid CRBSS Part A Covid CRBSS Part B Covid CRBSS Part B Covid NSESS Covid Microbusiness HF Covid NSESS Covid Microbusiness HF Covid CRBSS Part B Covid LCDSS Covid Microbusiness HF Covid NSESS FERMANAGH AND	130 707 230 89 158 81 149	455,000 5,742,654 3,336,565 860,089 549,500 475,000 521,500
BELFAST WEST Covid CRBSS Part A Covid CRBSS Part B Covid LCDSS Covid Microbusiness HF Covid NSESS EAST ANTRIM Covid CRBSS Part A Covid CRBSS Part B Covid LCDSS Covid Microbusiness HF Covid NSESS EAST LONDONDERRY Covid CRBSS Part A Covid CRBSS Part A Covid CRBSS Part B Covid NSESS Covid Microbusiness HF Covid CRBSS Part B Covid CRBSS Part B Covid CRBSS Part B Covid CRBSS Part B Covid NSESS Covid Microbusiness HF Covid NSESS FERMANAGH AND	707 230 89 158 81 149	5,742,654 3,336,565 860,089 549,500 475,000 521,500
Covid CRBSS Part A Covid CRBSS Part B Covid LCDSS Covid Microbusiness HF Covid NSESS EAST ANTRIM Covid CRBSS Part A Covid CRBSS Part B Covid LCDSS Covid Microbusiness HF Covid NSESS EAST LONDONDERRY Covid CRBSS Part A Covid CRBSS Part B Covid NSESS Covid Microbusiness HF Covid CRBSS Part A Covid CRBSS Part B Covid CRBSS Part B Covid CRBSS Part B Covid CRBSS Part B Covid NSESS Covid Microbusiness HF Covid NSESS FERMANAGH AND	230 89 158 81 149	3,336,565 860,089 549,500 475,000 521,500
Covid CRBSS Part B Covid LCDSS Covid Microbusiness HF Covid NSESS EAST ANTRIM Covid CRBSS Part A Covid CRBSS Part B Covid LCDSS Covid Microbusiness HF Covid NSESS EAST LONDONDERRY Covid CRBSS Part B Covid NSESS Covid Microbusiness HF Covid NSESS FERMANAGH AND	89 158 81 149	860,089 549,500 475,000 521,500
Covid LCDSS Covid Microbusiness HF Covid NSESS EAST ANTRIM Covid CRBSS Part A Covid CRBSS Part B Covid LCDSS Covid Microbusiness HF Covid NSESS EAST LONDONDERRY Covid CRBSS Part B Covid CRBSS Part B Covid CRBSS Part B Covid CRBSS Part B Covid LCDSS Covid Microbusiness HF Covid NSESS FERMANAGH AND	158 81 149	549,500 475,000 521,500
Covid Microbusiness HF Covid NSESS EAST ANTRIM Covid CRBSS Part A Covid CRBSS Part B Covid LCDSS Covid Microbusiness HF Covid NSESS EAST LONDONDERRY Covid CRBSS Part A Covid CRBSS Part B Covid LCDSS Covid Microbusiness HF Covid NSESS FERMANAGH AND	81 149	475,000 521,500
Covid NSESS EAST ANTRIM Covid CRBSS Part A Covid CRBSS Part B Covid LCDSS Covid Microbusiness HF Covid NSESS EAST LONDONDERRY Covid CRBSS Part A Covid CRBSS Part B Covid LCDSS Covid Microbusiness HF Covid NSESS FERMANAGH AND	149	521,500
EAST ANTRIM Covid CRBSS Part A Covid CRBSS Part B Covid LCDSS Covid Microbusiness HF Covid NSESS EAST LONDONDERRY Covid CRBSS Part A Covid CRBSS Part B Covid LCDSS Covid Microbusiness HF Covid NSESS FERMANAGH AND		
Covid CRBSS Part A Covid CRBSS Part B Covid LCDSS Covid Microbusiness HF Covid NSESS EAST LONDONDERRY Covid CRBSS Part A Covid CRBSS Part B Covid LCDSS Covid Microbusiness HF Covid NSESS FERMANAGH AND	826	
Covid CRBSS Part B Covid LCDSS Covid Microbusiness HF Covid NSESS EAST LONDONDERRY Covid CRBSS Part A Covid CRBSS Part B Covid LCDSS Covid Microbusiness HF Covid NSESS FERMANAGH AND		6,325,751
Covid LCDSS Covid Microbusiness HF Covid NSESS EAST LONDONDERRY Covid CRBSS Part A Covid CRBSS Part B Covid LCDSS Covid Microbusiness HF Covid NSESS FERMANAGH AND	250	3,678,836
Covid Microbusiness HF Covid NSESS EAST LONDONDERRY Covid CRBSS Part A Covid CRBSS Part B Covid LCDSS Covid Microbusiness HF Covid NSESS FERMANAGH AND	65	563,915
Covid NSESS EAST LONDONDERRY Covid CRBSS Part A Covid CRBSS Part B Covid LCDSS Covid Microbusiness HF Covid NSESS FERMANAGH AND	260	910,000
EAST LONDONDERRY Covid CRBSS Part A Covid CRBSS Part B Covid LCDSS Covid Microbusiness HF Covid NSESS FERMANAGH AND	161	858,000
Covid CRBSS Part A Covid CRBSS Part B Covid LCDSS Covid Microbusiness HF Covid NSESS FERMANAGH AND	90	315,000
Covid CRBSS Part B Covid LCDSS Covid Microbusiness HF Covid NSESS FERMANAGH AND	1,087	7,730,229
Covid LCDSS Covid Microbusiness HF Covid NSESS FERMANAGH AND	271	3,894,967
Covid Microbusiness HF Covid NSESS FERMANAGH AND	106	975,262
Covid NSESS FERMANAGH AND	339	1,186,500
FERMANAGH AND	214	1,124,000
	157	549,500
SOUTH TYRONE	1,204	8,563,347
Carried ODDOOD 1.4	000	4 000 455
Covid CRBSS Part A	303	4,339,455
Covid CRBSS Part B	86	732,892
Covid LCDSS	320	1,120,000
Covid Microbusiness HF	355	1,881,000
Covid NSESS	140	490,000
FOYLE	918	7,761,340
Covid CRBSS Part A	318	4,652,910
Covid CRBSS Part B	115	1,123,929
Covid LCDSS	225	787,500
Covid Microbusiness HF	148	805,000
Covid NSESS	112	392,000
LAGAN VALLEY	1,180	8,985,824
Covid CRBSS Part A	319	4,659,485
Covid CRBSS Part B		1,257,839
Covid LCDSS	133	1,169,000
Covid Microbusiness HF	133 334	
Covid NSESS		1,392,000
Covid Microbusiness HF		

MID ULSTER	1,509	10,647,109
Covid CRBSS Part A	364	5,336,741
Covid CRBSS Part B	121	1,012,868
Covid LCDSS	422	1,477,000
Covid Microbusiness HF	417	2,173,000
Covid NSESS	185	647,500
NEWRY AND ARMAGH	1,663	11,035,376
Covid CRBSS Part A	346	5,055,481
Covid CRBSS Part B	108	958,396
Covid LCDSS	551	1,928,500
Covid Microbusiness HF	436	2,316,000
Covid NSESS	222	777,000
NORTH ANTRIM	1,009	7,835,981
Covid CRBSS Part A	306	4,465,795
Covid CRBSS Part B	99	842,686
Covid LCDSS	231	808,500
Covid Microbusiness HF	237	1,243,000
Covid NSESS	136	476,000
NORTH DOWN	771	6,229,223
Covid CRBSS Part A	251	3,739,798
Covid CRBSS Part B	69	597,425
Covid LCDSS	233	815,500
Covid Microbusiness HF	147	828,000
Covid NSESS	71	248,500
SOUTH ANTRIM	944	7,105,894
Covid CRBSS Part A	267	3,943,229
Covid CRBSS Part B	72	660,165
Covid LCDSS	299	1,046,500
Covid Microbusiness HF	204	1,099,000
Covid NSESS	102	357,000
SOUTH DOWN	1,489	9,645,164
Covid CRBSS Part A	289	4,198,539
Covid CRBSS Part B	114	967,625
Covid LCDSS	501	1,753,500
Covid Microbusiness HF	398	2,071,000
Covid NSESS	187	654,500
STRANGFORD	843	6,565,759
Covid CRBSS Part A	242	3,555,085
Covid CRBSS Part B	84	818,174
Covid LCDSS	237	829,500
Covid Microbusiness HF	190	1,048,000
Covid NSESS	90	315,000
UPPER BANN	1,183	9,881,700
Covid CRBSS Part A	419	6,155,228
Covid CRBSS Part B	104	969,473
Covid LCDSS	261	913,500
Covid Microbusiness HF	230	1,252,000
Covid NSESS	169	591,500
WEST TYRONE	1,265	8,175,035
Covid CRBSS Part A	238	3,507,544
Covid CRBSS Part B	83	763,490
Covid LCDSS	428	1,498,000
Covid Microbusiness HF	346	1,811,000
Covid NSESS	170	595,000
NOT AVAILABLE	58	559,011
Covid CRBSS Part A	13	172,371
Covid CRBSS Part B	37	355,640
Covid LCDSS	5	17,500
Covid Microbusiness HF	2	10,000
Covid NSESS	1	3,500
Grand Total	19,378	143,972,063

Covid Scheme Information by DCA

PCA / COVID Scheme	Applicants Paid	Assistance Paid (£)
ANTRIM AND NEWTOWNABBEY	1,171	9,185,227
Covid CRBSS Part A	370	5,450,171
Covid CRBSS Part B	93	854,056
Covid LCDSS	358	1,253,000
Covid Microbusiness Hardship Fund	216	1,159,000
Covid NSESS	134	469,000
ARDS AND NORTH DOWN	1,410	11,219,120
Covid CRBSS Part A	436	6,485,226
Covid CRBSS Part B	133	1,189,895
Covid LCDSS	421	1,473,500
Covid Microbusiness Hardship Fund	283	1,591,000
Covid NSESS	137	479,500
ARMAGH CITY, BANBRIDGE AND CRAIGAVON	2,288	17,092,020
Covid CRBSS Part A	628	9,251,912
Covid CRBSS Part B	189	1,682,608
Covid LCDSS	605	2,117,500
Covid Microbusiness Hardship Fund	552	2,941,000
Covid NSESS	314	1,099,000
BELFAST	2,894	22,427,673
Covid CRBSS Part A	800	11,652,430
Covid CRBSS Part B	341	3,501,744
Covid LCDSS	807	2,821,000
Covid Microbusiness Hardship Fund	493	2,867,000
Covid NSESS	453	1,585,500
CAUSEWAY COAST AND GLENS	1,359	10,076,397
Covid CRBSS Part A	367	5,301,423
Covid CRBSS Part B	139	1,275,974
Covid LCDSS	353	1,235,500
Covid Microbusiness Hardship Fund	303	1,574,000
Covid NSESS	197	689,500
DERRY CITY AND STRABANE	1,598	11,829,309
Covid CRBSS Part A	424	6,217,054
Covid CRBSS Part B	156	1,488,754
Covid LCDSS	494	1,729,000
Covid Microbusiness Hardship Fund	315	1,663,000
Covid NSESS	209	731,500

FERMANAGH AND OMAGH	1,335	9,237,335
Covid CRBSS Part A	295	4,297,112
Covid CRBSS Part B	107	945,224
Covid LCDSS	372	1,302,000
Covid Microbusiness Hardship Fund	399	2,126,000
Covid NSESS	162	567,000
LISBURN AND CASTLEREAGH	1,484	11,377,409
Covid CRBSS Part A	408	5,969,542
Covid CRBSS Part B	167	1,591,367
Covid LCDSS	440	1,540,000
Covid Microbusiness Hardship Fund	304	1,699,000
Covid NSESS	165	577,500
MID AND EAST ANTRIM	1,313	10,293,486
Covid CRBSS Part A	416	6,086,233
Covid CRBSS Part B	114	963,253
Covid LCDSS	364	1,274,000
Covid Microbusiness Hardship Fund	265	1,431,000
Covid NSESS	154	539,000
MID ULSTER	2,082	14,683,240
Covid CRBSS Part A	517	7,511,397
Covid CRBSS Part B	146	1,234,342
Covid LCDSS	593	2,075,500
Covid Microbusiness Hardship Fund	570	2,966,000
Covid NSESS	256	896,000
NEWRY, MOURNE AND DOWN	2,386	15,991,835
Covid CRBSS Part A	512	7,412,107
Covid CRBSS Part B	173	1,560,228
Covid LCDSS	791	2,768,500
Covid Microbusiness Hardship Fund	600	3,166,000
Covid NSESS	310	1,085,000
NOT AVAILABLE	58	559,011
Covid CRBSS Part A	13	172,371
Covid CRBSS Part B	37	355,640
Covid LCDSS	5	17,500
Covid Microbusiness Hardship Fund	2	10,000
Covid NSESS	1	3,500
Grand Total	19,378	143,972,063