

NI Economic Trade Statistics

Source: NI Economic Trade Statistics, NISRA (2023)

These estimates are designated as experimental to reflect the fact they are under development.

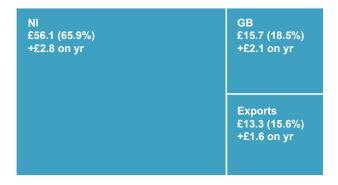
Total Sales = £85.2bn (NI: £56.1bn + GB: £15.7bn + Exports: £13.3bn)

External Sales = £29.0bn (GB: £15.7bn + Exports: £13.3bn)

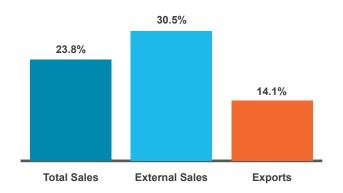
Exports = £13.3bn

Composition and Trends

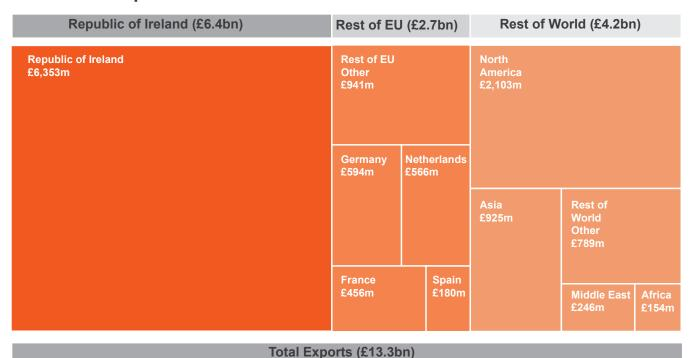
Breakdown of Sales 2022 (£bn)



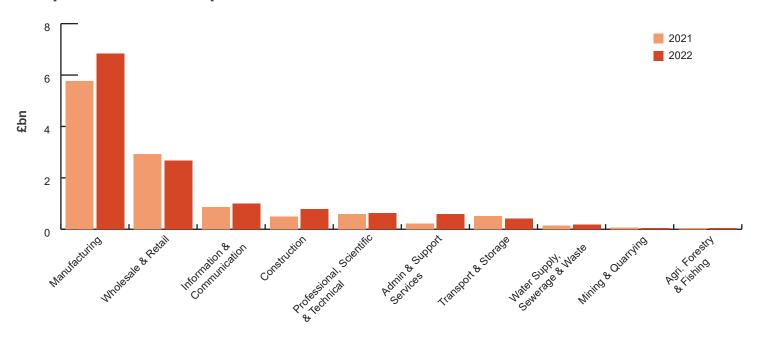
Growth 2018-2022 (% change)



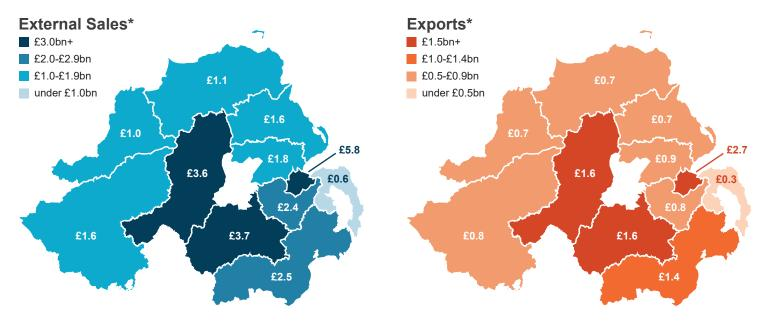
Destination of Exports 2022



Top Ten Sectors Exports for 2021 & 2022

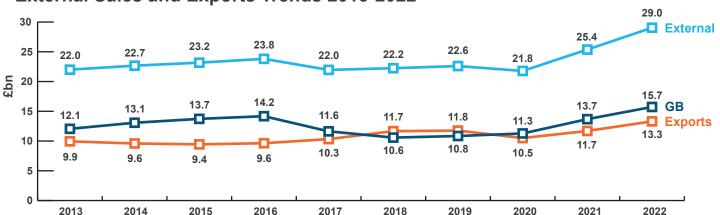


External Sales and Exports by Council Area 2022



^{*}In some instances NISRA were unable to assign a business to a postcode, such trade is classified as unassigned (External sales: £3,156m, Exports: £946m)

External Sales and Exports Trends 2013-2022



investni.com

corporate information