

# **Newry & Armagh Constituency**

Invest NI Activity (2012-13 to 2016-17)

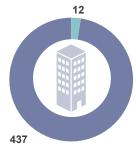
June 2017

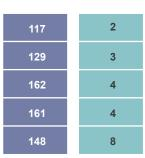
Source: Invest NI

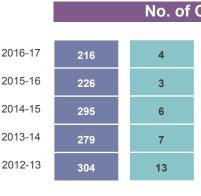
Locally-Owned Businesses

Externally-Owned Businesses

## No. of Businesses = 449



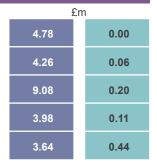


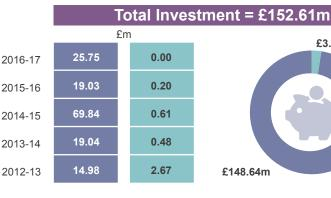




## Total Support = £26.54m

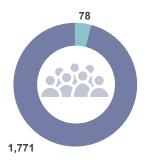





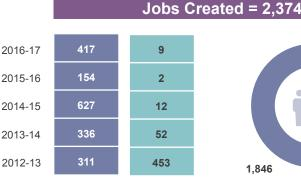


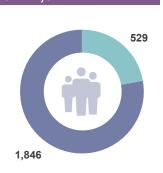


## Jobs Promoted = 1,849

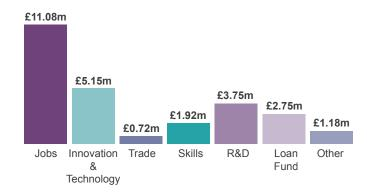








## **Type of Support**

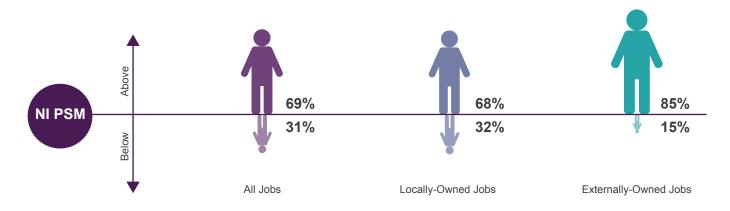


#### **Notes**

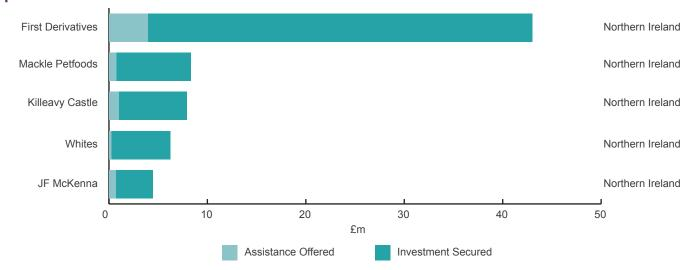
- •Business totals may not add as a business can be supported in more than one year and can move from local to externally-owned during the 5 year period.
- •Does not include £0.97m of support to External Delivery Organisations or universities, which contributes towards £1.35m of investment, as this benefits businesses across all of Northern Ireland.
- •'Jobs Promoted' are those which are expected as a result of the implementation of a business plan. As this happens, they become 'Jobs Created'.

## **Jobs above NI Private Sector Median (PSM)**

For specific projects Invest NI measures the quality of the jobs by the proportion of those jobs that attract salaries above the Northern Ireland PSM wage - the average annual wage for the private sector, which is £20,800 for 2016.




## **Top 5 Investors**



## **Externally-Owned First Time Investment vs Existing Expansions**



## **Externally-Owned Investment by Country**



Total externally-owned investment secured was £3.97m. This is defined as investment in the area by businesses where at least 50% of ownership is based outside Northern Ireland. The figures include the support that Invest NI offers these businesses.